SIEMENS

Data sheet 3UF7101-1AA00-0



Current measuring module, Set current 2.4...25 A Overall width 45 mm, straight-through transformer

product brand name	SIRIUS	
product designation	Current measuring module	
General technical data		
product function		
 current measurement 	Yes	
 voltage measurement 	No	
 active power measurement 	No	
 power measurement 	No	
frequency measurement	No	
product component		
input for thermistor connection	No	
insulation voltage		
 with degree of pollution 3 at AC rated value 	690 V	
• for wires of main circuit acc. to IEC 60947-1 rated value	6 kV	
surge voltage resistance rated value	6 000 V	
protection class IP	IP20	
shock resistance acc. to IEC 60068-2-27	15g / 11 ms	
vibration resistance	1-6 Hz / 15 mm; 6-500 Hz / 2 g	
reference code acc. to IEC 81346-2	F	
Substance Prohibitance (Date)	28.05.2009	
certificate of suitability		
 according to ATEX directive 2014/34/EU 	BVS 06 ATEX F001	
explosion device group and category according to ATEX directive 2014/34/EU	II (2) G, II (2) D, I (M2)	
Electromagnetic compatibility		
EMC emitted interference acc. to IEC 60947-1	class A	
EMC immunity acc. to IEC 60947-1	corresponds to degree of severity 3	
conducted interference		
due to burst acc. to IEC 61000-4-4	2 kV	
 due to conductor-earth surge acc. to IEC 61000-4-5 	2 kV	
• due to conductor-conductor surge acc. to IEC 61000-4-5	1 kV	
field-based interference acc. to IEC 61000-4-3	10 V/m	
Inputs/ Outputs		
number of outputs as contact-affected switching element	0	
Protective and monitoring functions		
product function		
 power factor monitoring 	No	

1.6 16 19 19	N			
ground-fault monitoring	No			
voltage detection	No			
product function				
current detection	Yes			
overload protection	Yes			
Installation/ mounting/ dimensions				
mounting position	any			
fastening method	screw and snap-on mounting	g		
height	84 mm			
width	45 mm			
depth	45 mm			
required spacing				
 top 	30 mm			
bottom	30 mm			
• left	0 mm			
• right	0 mm			
diameter of inlet opening	7.5 mm			
diameter of inlet opening for current measurement	7.5 mm			
Ambient conditions				
installation altitude at height above sea level				
• 1 maximum	2 000 m			
• 2 maximum	3 000 m; max. +50 °C (no pi	rotective separation)		
• 3 maximum	4 000 m; max. +40 °C (no pi			
ambient temperature	, , , , , , , , , , , , , , , , , , ,			
during operation	-25 +60 °C			
during storage	-40 +80 °C			
during transport	-40 +80 °C			
environmental category	10 100 0			
during operation acc. to IEC 60721	3K6 (no formation of ice, no	condensation relative	humidity 10 95%)	
adming operation does to 120 con 21	3C3 (no salt mist), 3S2 (san	d must not get into the	devices), 3M6	
 during storage acc. to IEC 60721 	1K6 (no condensation, relating 1S2 (sand must not get into		, 1C2 (no salt mist),	
 during transport acc. to IEC 60721 	2K2, 2C1, 2S1, 2M2			
relative humidity during operation	5 95 %			
Short-circuit protection				
product function short circuit protection	No			
Galvanic isolation				
(electrically) protective separation acc. to IEC 60947-1	All circuits with protective separation (double creepage paths and clearances), the information in the "Protective Separation" test report, No. A0258, must be observed (link see further information)			
Main circuit				
number of poles for main current circuit	3			
adjustable current response value current of the current-dependent overload release	2.4 25 A			
operating voltage				
• at AC				
— at 50 Hz rated value	110 690 V			
— at 60 Hz rated value	110 690 V			
operating frequency rated value	50 60 Hz			
Control circuit/ Control				
type of voltage	AC			
Certificates/ approvals				
			For use in hazard-	
General Product Approval		EMC	ous locations	



















Special Test Certificate

Type Test Certificates/Test Report



Marine / Shipping

other







Confirmation



Profib

Further information

Information- and Downloadcenter (Catalogs, Brochures,...)

https://www.siemens.com/ic10

Industry Mall (Online ordering system)

https://mall.industry.siemens.com/mall/en/en/Catalog/product?mlfb=3UF7101-1AA00-0

Cax online generator

http://support.automation.siemens.com/WW/CAXorder/default.aspx?lang=en&mlfb=3UF7101-1AA00-0

Service&Support (Manuals, Certificates, Characteristics, FAQs,...)

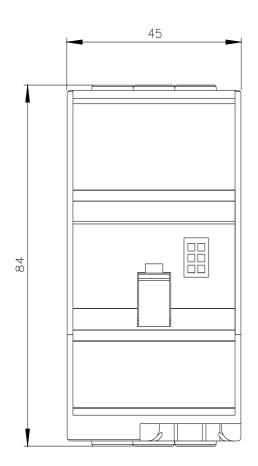
https://support.industry.siemens.com/cs/ww/en/ps/3UF7101-1AA00-0

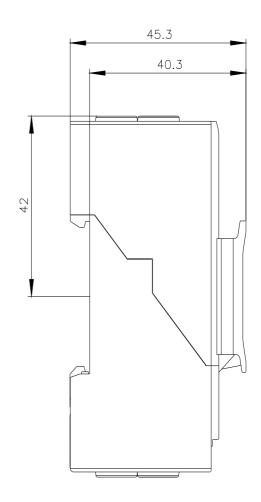
Image database (product images, 2D dimension drawings, 3D models, device circuit diagrams, EPLAN macros, ...)

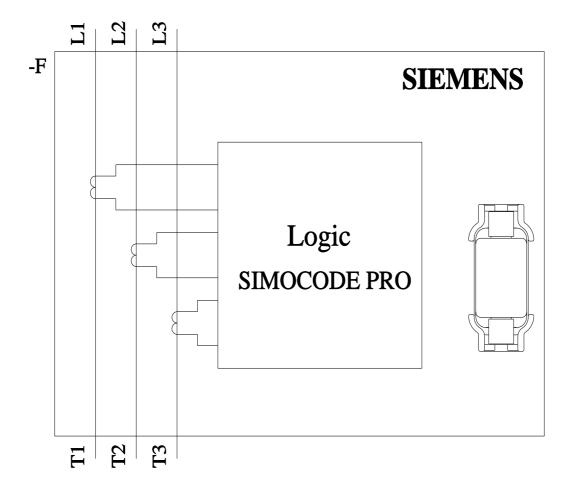
http://www.automation.siemens.com/bilddb/cax_de.aspx?mlfb=3UF7101-1AA00-0&lang=en

Test report No. A0258, protective separation

https://support.industry.siemens.com/cs/ww/en/view/109748152







last modified: 1/6/2021 🖸