SIEMENS

Data sheet

3SU1102-6AA60-1AA0



Indicator lights, 22 mm, round, plastic, white, lens, smooth, with holder, LED module, with integrated LED 24 V AC/DC, screw terminal

product brand name	SIRIUS ACT
product designation	Indicator lights
design of the product	Complete unit
product type designation	3SU1
product line	Plastic, black, 22 mm
manufacturer's article number	
 of supplied LED module 	<u>3SU1401-1BB60-1AA0</u>
 of the supplied holder 	<u>3SU1550-0AA10-0AA0</u>
 of supplied repeater 	<u>3SU1001-6AA60-0AA0</u>
Enclosure	
number of command points	1
Actuator	
product extension optional light source	Yes
color	
of the actuating element	white
material of the actuating element	plastic
shape of the actuating element	round
outer diameter of the actuating element	29.45 mm
Front ring	
product component front ring	No
Holder	
material of the holder	Plastic
Display	
number of LED modules	1
General technical data	
product component light source	Yes
insulation voltage rated value	320 V
degree of pollution	3
surge voltage resistance rated value	4 kV
protection class IP	IP66, IP67, IP69(IP69K)
of the terminal	IP20
degree of protection NEMA rating	1, 2, 3, 3R, 4, 4X, 12, 13
shock resistance	
• acc. to IEC 60068-2-27	sinusoidal half-wave 15g / 11 ms
 for railway applications acc. to DIN EN 61373 	Category 1, Class B
vibration resistance	
• acc. to IEC 60068-2-6	10 500 Hz: 5g
 for railway applications acc. to DIN EN 61373 	Category 1, Class B
reference code acc. to IEC 81346-2	Ρ

Substance Prohibitance (Date)	01.10.2014
	01.10.2014
Supply voltage	
type of voltage of the supply voltage of the light source	AC/DC
 supply voltage of the light source at AC at 50 Hz rated value 	24.1/
	24 V
at 60 Hz rated value	24 V
at 60 Hz rated value	24 24 V
supply voltage of the light source at DC	24.14
 rated value rated value 	24 V 24 24 V
relative negative tolerance of the supply voltage	20 %
relative negative tolerance of the supply voltage	20 %
Control circuit/ Control	20 /0
inrush current maximum	2 A
	2 1
Connections/ Terminals	athar
type of electrical connection	other
of modules and accessories	Screw-type terminal
type of connectable conductor cross-sections	0 (0.5
solid with core end processing	2x (0.5 0.75 mm ²)
 solid without core end processing 	2x (1.0 1.5 mm ²)
 finely stranded with core end processing 	2x (0.5 1.5 mm ²)
finely stranded without core end processing	2x (1,0 1,5 mm ²)
at AWG cables	2x (18 14)
tightening torque of the screws in the bracket	1 1.2 N·m
tightening torque with screw-type terminals	0.8 0.9 N·m
Lamp	
type of light source	LED
color of the light source	white
light intensity	900 1 400 mcd
Ambient conditions	
ambient temperature	
during operation	-25 +70 °C
during storage	-40 +80 °C
environmental category during operation acc. to IEC 60721	3M6, 3S2, 3B2, 3K6 (with relative air humidity of 10 95%, no condensation in operation permitted for all devices behind front panel)
Installation/ mounting/ dimensions	
fastening method	front plate mounting
of modules and accessories	Front plate mounting
height	40 mm
width	30 mm
shape of the installation opening	round
mounting diameter	22.3 mm
positive tolerance of installation diameter	0.4 mm
mounting height	11.8 mm
installation width	29.5 mm
installation depth	49.7 mm
Certificates/ approvals	
	Declaration of Conformity
General Product Approval	Declaration of Conformity
	EFFE UK Declaration of Conformity EG-Konf.
Test Certificates Marine / Shipping	













other

Confirmation

Further information

Information- and Downloadcenter (Catalogs, Brochures,...) https://www.siemens.com/ic10

Industry Mall (Online ordering system)

https://mall.industry.siemens.com/mall/en/en/Catalog/product?mlfb=3SU1102-6AA60-1AA0

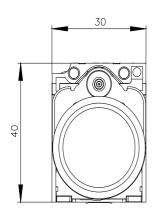
Cax online generator

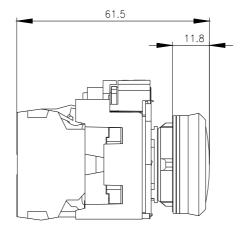
http://support.automation.siemens.com/WW/CAXorder/default.aspx?lang=en&mlfb=3SU1102-6AA60-1AA0

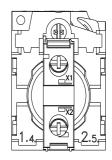
Service&Support (Manuals, Certificates, Characteristics, FAQs,...)

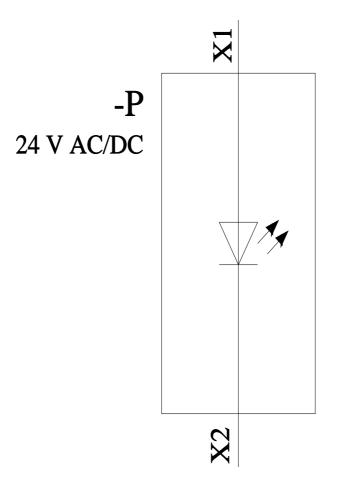
https://support.industry.siemens.com/cs/ww/en/ps/3SU1102-6AA60-1AA0

Image database (product images, 2D dimension drawings, 3D models, device circuit diagrams, EPLAN macros, ...) http://www.automation.siemens.com/bilddb/cax_de.aspx?mlfb=3SU1102-6AA60-1AA0&lang=en









last modified:

1/26/2022 🖸