## **SIEMENS**

Data sheet 3UF7100-1AA00-0



Current measuring module, Set current 0.3...3 A Overall width 45 mm, straight-through transformer

product brand name	SIRIUS		
product designation	Current measuring module		
General technical data			
product function			
<ul> <li>current measurement</li> </ul>	Yes		
<ul> <li>voltage measurement</li> </ul>	No		
<ul> <li>active power measurement</li> </ul>	No		
<ul> <li>power measurement</li> </ul>	No		
frequency measurement	No		
product component			
input for thermistor connection	No		
insulation voltage			
<ul> <li>with degree of pollution 3 at AC rated value</li> </ul>	690 V		
• for wires of main circuit acc. to IEC 60947-1 rated value	6 kV		
surge voltage resistance rated value	6 000 V		
protection class IP	IP20		
shock resistance acc. to IEC 60068-2-27	15g / 11 ms		
vibration resistance	1-6 Hz / 15 mm; 6-500 Hz / 2 g		
reference code acc. to IEC 81346-2	F		
Substance Prohibitance (Date)	28.05.2009		
certificate of suitability			
according to ATEX directive 2014/34/EU	BVS 06 ATEX F001		
explosion device group and category according to ATEX directive 2014/34/EU	II (2) G, II (2 ) D, I (M2)		
Electromagnetic compatibility			
EMC emitted interference acc. to IEC 60947-1	class A		
EMC immunity acc. to IEC 60947-1	corresponds to degree of severity 3		
conducted interference			
<ul><li>due to burst acc. to IEC 61000-4-4</li></ul>	2 kV		
<ul> <li>due to conductor-earth surge acc. to IEC 61000-4-5</li> </ul>	2 kV		
<ul> <li>due to conductor-conductor surge acc. to IEC 61000-4-5</li> </ul>	1 kV		
field-based interference acc. to IEC 61000-4-3	10 V/m		
Inputs/ Outputs			
number of outputs as contact-affected switching element	0		
Protective and monitoring functions			
product function			
<ul> <li>power factor monitoring</li> </ul>	No		

<ul> <li>ground-fault monitoring</li> </ul>	No			
voltage detection	No			
product function				
current detection	Yes			
<ul> <li>overload protection</li> </ul>	Yes			
Installation/ mounting/ dimensions				
mounting position	any			
fastening method	screw and snap-on mounting			
height	84 mm			
width	45 mm			
depth	45 mm			
required spacing				
• top	30 mm			
<ul><li>bottom</li></ul>	30 mm			
• left	0 mm			
• right	0 mm			
diameter of inlet opening	7.5 mm			
diameter of inlet opening for current measurement	7.5 mm			
Ambient conditions				
installation altitude at height above sea level				
• 1 maximum	2 000 m			
• 2 maximum	3 000 m; max. +50 °C (no protective separation)			
• 3 maximum	4 000 m; max. +40 °C (no pr	rotective separation)		
ambient temperature				
<ul><li>during operation</li></ul>	-25 +60 °C			
during storage	-40 +80 °C			
<ul> <li>during transport</li> </ul>	-40 +80 °C			
environmental category				
<ul> <li>during operation acc. to IEC 60721</li> </ul>	3K6 (no formation of ice, no condensation, relative humidity 10 95%), 3C3 (no salt mist), 3S2 (sand must not get into the devices), 3M6			
• during storage acc. to IEC 60721	1K6 (no condensation, relative humidity 10 95%), 1C2 (no salt mist), 1S2 (sand must not get into the devices), 1M4			
during transport acc. to IEC 60721	2K2, 2C1, 2S1, 2M2			
relative humidity during operation	5 95 %			
Short-circuit protection				
product function short circuit protection	No			
Galvanic isolation				
(electrically) protective separation acc. to IEC 60947-1	All circuits with protective separation (double creepage paths and clearances), the information in the "Protective Separation" test report, No. A0258, must be observed (link see further information)			
Main circuit				
number of poles for main current circuit	3			
adjustable current response value current of the current-dependent overload release	0.3 3 A			
operating voltage				
• at AC				
— at 50 Hz rated value	110 690 V			
— at 60 Hz rated value	110 690 V			
operating frequency rated value	50 60 Hz			
Control circuit/ Control				
type of voltage	AC			
Certificates/ approvals				
General Product Approval		EMC	For use in hazard- ous locations	



















Special Test Certificate

Type Test Certificates/Test Report



Marine / Shipping

other







Confirmation



Profibu:

## **Further information**

Information- and Downloadcenter (Catalogs, Brochures,...)

https://www.siemens.com/ic10

Industry Mall (Online ordering system)

https://mall.industry.siemens.com/mall/en/en/Catalog/product?mlfb=3UF7100-1AA00-0

Cax online generator

http://support.automation.siemens.com/WW/CAXorder/default.aspx?lang=en&mlfb=3UF7100-1AA00-0

Service&Support (Manuals, Certificates, Characteristics, FAQs,...)

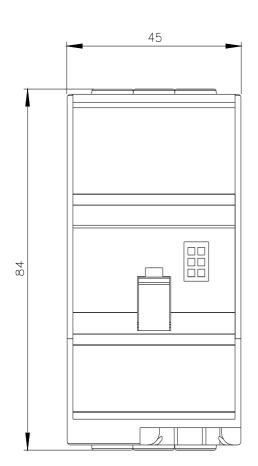
https://support.industry.siemens.com/cs/ww/en/ps/3UF7100-1AA00-0

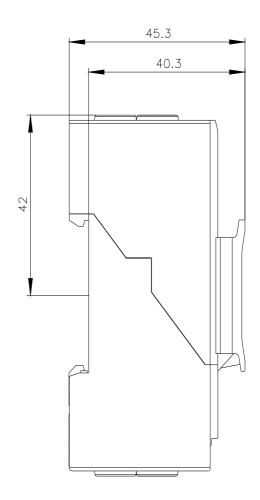
 $Image\ database\ (product\ images,\ 2D\ dimension\ drawings,\ 3D\ models,\ device\ circuit\ diagrams,\ EPLAN\ macros,\ ...)$ 

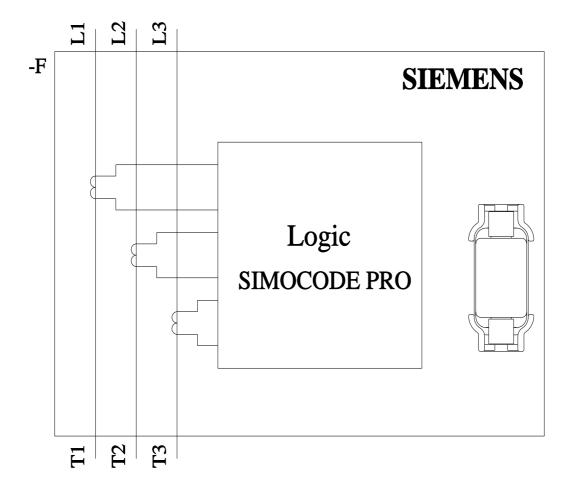
http://www.automation.siemens.com/bilddb/cax\_de.aspx?mlfb=3UF7100-1AA00-0&lang=en

Test report No. A0258, protective separation

https://support.industry.siemens.com/cs/ww/en/view/109748152







last modified: 1/12/2021 🖸